av River

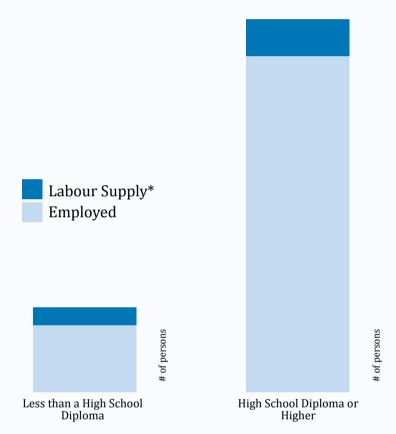
2019 Community Survey

Labour Force

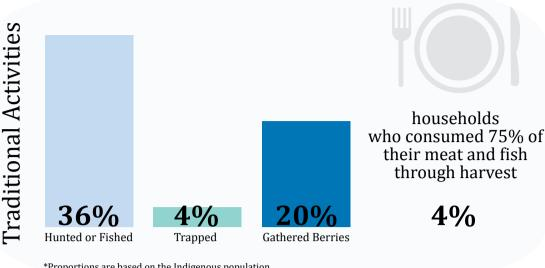


Top 3 Occupations Administrative occupations School teachers Motor vehicle drivers

Employment and Education



*Unemployed persons and persons not in the labour force who want a job



*Proportions are based on the Indigenous population

can speak an Indigenous language

13%

Government of

Indigenous Languages

Northwest Territories

want to learn or improve their Indigenous language skills

Top Language: **South Slavey**

*Proportions are based on the Indigenous population

Financial Security

of households were worried about having money for food

Often Worried

Sometimes Worried

*Being able to afford food, clothing, transportation, housing, etc.

of households had difficulty

making ends meet*

Housing



11% have occupants who can't get their own dwelling

39%

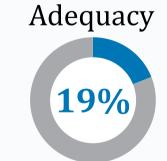
of Dwellings have housing problems

Suitability

6%

of dwellings do not have

enough bedrooms



of dwellings require major repairs



19%

of dwellings cost more than 30% of household income

Levels of community **Satisfaction** with:

Cost of Living

Employment Opportunities

45% 22% Sense of Belonging

75%

Overall, 750_0 of households were satisfied with their home community



